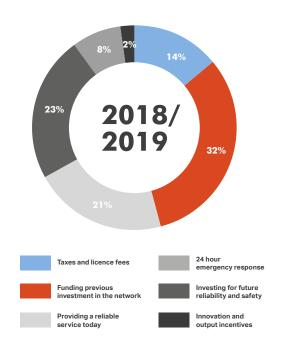
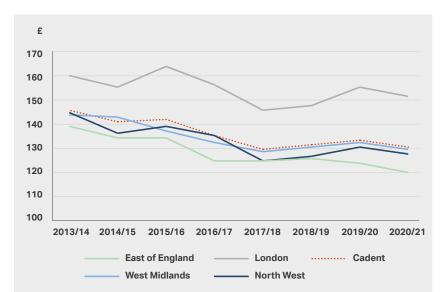
## Average domestic bill breakdown Average domestic bill - 2018/19 prices

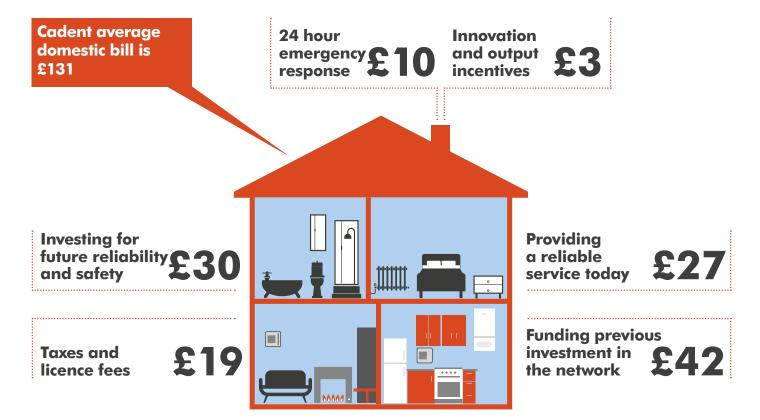


Overall, we anticipate that our contribution to average domestic energy bills will reduce by £16 per annum in real terms across RIIO GD-1.



Taxes and licence fees	Funding previous investment in the network		24 hour emergency response	Investing for future reliability and safety	Innovation and output incentives
Taxes and business rates paid to central and local government. Also includes the licence fee for industry regulation	Repaying the costs of past investments to construct today's network, like a mortgage	Operating and maintaining equipment to transport gas to you safely and reliably	Taking your calls, attending gas emergencies and making safe	Replacement of old assets and extensions to the network to meet future needs	Innovation and incentive reward for improving customer experience and reducing carbon emissions

## Cadent customer bill breakdown 2018/19



## Customer bill breakdown 2018/19 – East of England



bill is £125 in your

24 hour emergency £ response

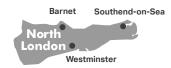
Innovation and output \_\_\_\_ incentives 25

**Investing for** future reliability and safety

Taxes and licence fees **Providing** a reliable service today

**Funding previous** investment in the network

Customer bill breakdown 2018/19 - London



Average domestic bill is £148 in your region

24 hour emergency response

**Innovation** and output ( incentives

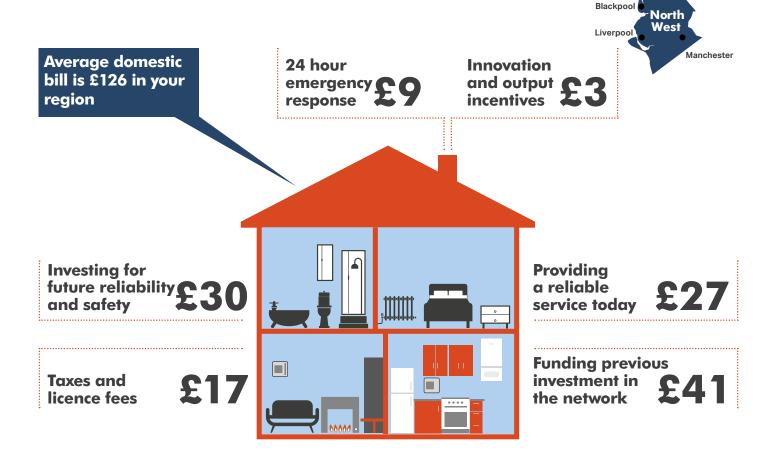
**Investing for** future reliability and safety

Taxes and licence fees



**Providing** a reliable service today

**Funding previous** investment in the network



## Customer bill breakdown 2018/19 – West Midlands



